### http://www.china-sanway.com

# **SANWAY AUDIO**



## Contents

Contents	. 1
Important note	. 2
input and output	3
Input and output installation dimension	.4
PC interface	.5
PC interface	.6
PC interface	.7
Specifications	8



### Important Note

### **WARNING NOTICES**

#### **SAFEGUARDS**

Electrical energy can perform many useful funtions, This unit has been engineered and manufactured to assure your personal safety. Imporoper use can result in potential electrical shock or fire hazards. In order not to defeat the safeguards, observe the following precautions for its installation, use and servicing.

#### **Explanation of Graphical Symbols**



CAUTION RISK OF ELECTRIC SHOCK DO NOT OPEN



CAUTION
RISK OF ELECTRIC SHOCK:
OPEN ONLY IF QUALIFIED
AS SERVICE PERSONNEL

WARNING: TO PREVENT FIRE OR ELECTRIC SHOCK, DO NOT EXPOSE THIS EQUIPMENT TO RAIN OR MOISTURE

#### IMPORTANT NOTE

ATTENTION: This unit must be protected from damp because of the risk of fire and the possibility of electric shocks.

- 1. Make sure that you have the correct mains voltage. Only operate the unit at the mains voltage marked on the rear panel.
- 2. Make sure that nothing especially no metal objects are inserted into the device. This could result in electric shock or malfunction.
- 3. If the unit is subjected to extreme fluctuations of temperature e.g. On being transported from outside into a heated room, condensation can form. This unit should not be used untill it has reached room temperature.
- 4. In the event of water or any other fluid being accidentally spilt on the unit switch the unit off immediately and send it to a qualified service workshop for inspection.
- $5. \ Make \ sure \ that \ the \ unit \ is \ always \ well \ ventilated \ and \ never \ exposed \ to \ direct \ sunlight$
- 6. Do not use sprays to clean the unit as they have a detrimental effect on the unit and could ignite suddenly.
- 7. The machine use single power switch, please cut off the power before fix.
- 8. Please do not put the cup, vessel of flower or container above the machine, in case the leak out water then cause the leakage current off the machine.




## Input and output

#### D2L D2L SUB8 D2L SUB4 Front Panel



#### D2S D2S SUB8 D2S SUB4 Front Panel



1. POWER SUPPLY LINK

2. POWER SUPPLY INPUT

3. POWER SWITCH

4.485 DATA CONTROL INPUT AND OUTPUT

5. USB DATA CONTROL INPUT

6. AUDIO LINK OUTPUT

7. AUDIO INPUT

8. GAIN CONTROL

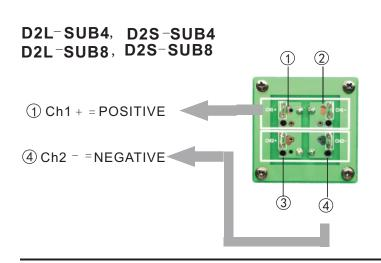
9.LED INDICATORS



### Input and output

## Installation dimension

### **Output connections**



D2L, D2L-TWO D2S, D2S-TWO

- (1) Ch1 OUT POSITIVE
- ② Ch1 OUT NEGATIVE
- ③ Ch2 OUT POSITIVE
- **4 Ch2 OUT NEGATIVE**

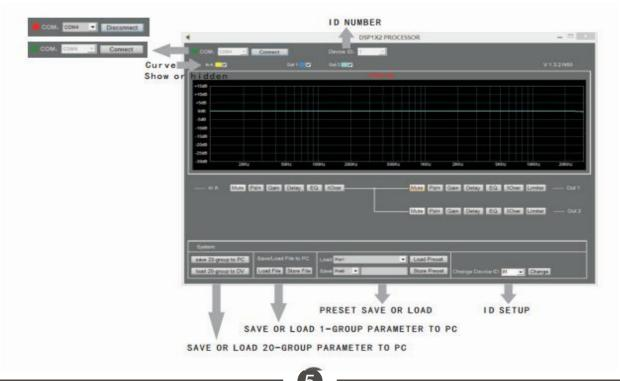




## Installation dimension

## PC interface

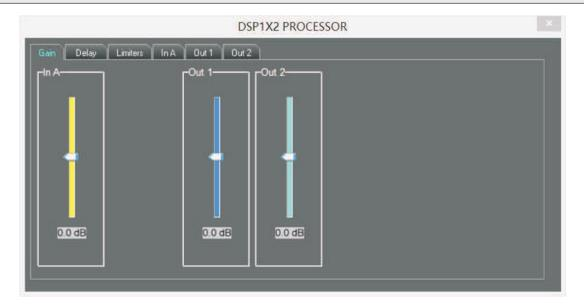


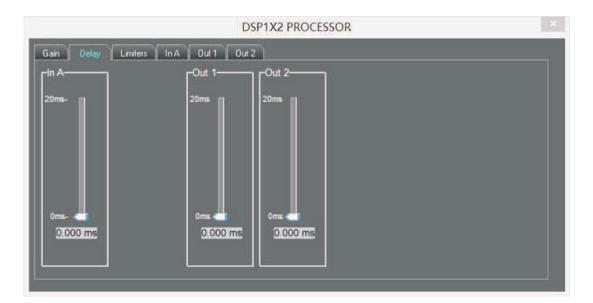


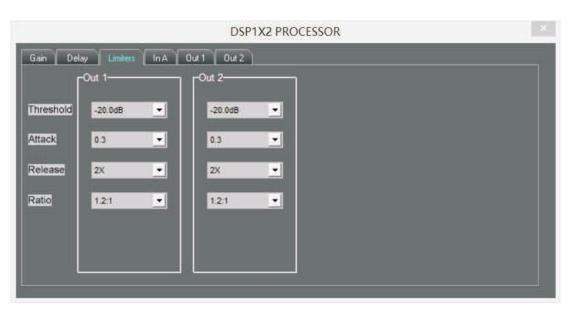
## **SANWAY AUDIO**



### PC interface

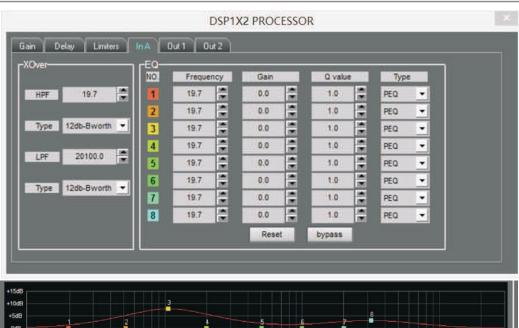


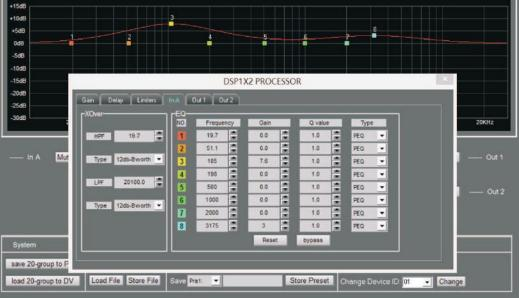


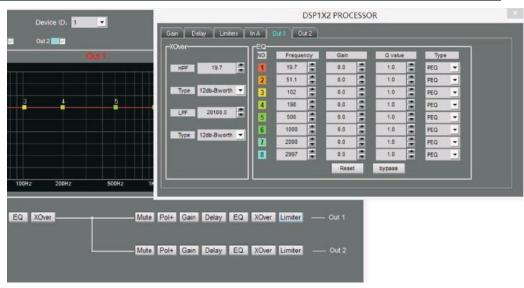




### PC interface









# Specifications

### **CLASS-D DIGITAL MODULE WITH DSP**

SPECIFICATIONS							
ITEM	D2L	D2L-SUB8	D2L-SUB4	D2L-TWO			
8Ω Power	2×500W	1×1600W	1×900W	2×500W			
4Ω Power	2×900W	Nonsupport 4Ω	1×1800W	2×900W			
Frequency Response	20Hz-20KHz ±1dB						
THD+N 1KHz 1W 8Ω	<0.1%						
Signal to Noise Ratio 1KHz	>100dB						
Channel Separation 1KHz	>80dB						
Class	D						
Protection	Short, DCP, OVP, UVP, OCP, OTP						
Operating Voltage	90V-135V / 180V-265V						
Input Sensitivity	0.77V						
Input Impedance	20ΚΩ						
DSP Fuction	MUTE, Polarity, Gain, Delay, Limiter, Mixer, EQ, XOver						
DSP Control	USB and RS-485						
Dimensions(W×H×D)	312×190×90mm						
Packing Dimension	350×210×120mm						
Net Weight(kg)	3.8						
Gross Weight(kg)	4.8						

SPECIFICATIONS							
ITEM	D2S	D2S-SUB8	D2S-SUB4	D2S-TWO			
8Ω Power	2×500W	1×1600W	1×900W	2×500W			
4Ω Power	2×900W	Nonsupport 4Ω	1×1800W	2×900W			
Frequency Response	20Hz-20KHz ±1dB						
THD+N 1KHz 1W 8Ω	<0.1%						
Signal to Noise Ratio 1KHz	>100dB						
Channel Separation 1KHz	>80dB						
Class	D						
Protection	Short, DCP, OVP, UVP, OCP, OTP						
Operating Voltage	90V-135V / 180V-265V						
Input Sensitivity	0.77V						
Input Impedance	20ΚΩ						
DSP Fuction	MUTE, Polarity, Gain, Delay, Limiter, Mixer, EQ, XOver						
DSP Control	USB and RS-485						
Dimensions(W×H×D)	312×140×126mm						
Packing Dimension	350×170×160mm						
Net Weight(kg)	3.6						
Gross Weight(kg)	4.6						

